

Surface contact temperature sensor for pipe applications. Spring loaded brass contact pin to ensure fast response and accurate reading.

# **Technical data sheet**

# 01HT-1..





## **Type Overview**

Туре	Output signal passive temperature	
01HT-1A	Pt100	
01HT-1B	Pt1000	
01HT-1C	Ni1000	
01HT-1D	Ni1000TK5000	
01HT-1F	NTC1k8	
01HT-1L	NTC10k (10k2)	
01HT-1Q	NTC20k	

### **Technical data**

Electrical data	Electrical connection	Pluggable spring loaded terminal block max. 2.5 mm²
	Cable entry	Cable gland with strain relief Ø68 mm
Functional data	Application	Water
	Output signal passive temperature	Pt100
		Pt1000
		Ni1000
		Ni1000TK5000
		NTC1k8
		NTC10k (10k2)
		NTC20k
Measuring data	Measured values	Temperature
	Measuring range temperature	-3590°C [-30195°F]
	Accuracy temperature passive	Passive sensors depending on used type Pt : Class B, ±0.3°C @ 0°C [±0.5°F @ 32°F] Ni : ±0.4°C @ 0°C [±0.7°F @ 32°F] NTC1k8 : ±0.5°C @ 25°C [±0.9°F @ 77°F] NTC : ±0.2°C @ 25°C [±0.35°F @ 77°F]
	Measuring current	Pt100: <1 mA @ 0°C [32°F] Pt1000: <0.3 mA @ 0°C [32°F] Ni1000: <0.3 mA @ 0°C [32°F] Ni1000TK5000: <0.3 mA @ 0°C [32°F] NTC1k8: <0.1 mA @ 25°C [77°F] NTC10k (10k2): <2 mA @ 25°C [77°F] NTC20k: <0.5 mA @ 25°C [77°F]
	Time constant τ (63%) on water pipe	With thermal contact fluid Typical 16 s
Materials	Cable gland	PA6, black



_							
	hni	-	100	-		-	Λ.,
	 				 e 1 🗅	1-1	
						-	•

Materials	Housing	Cover: PC, orange Bottom: PC, orange Seal: NBR70, black UV resistant
Safety data	Ambient humidity	Max. 95% RH, non-condensing
	Ambient temperature	-3550°C [-30120°F]
	Fluid temperature	-3590°C [-30195°F]
	Housing surface temperature	Max. 90°C [195°F]
	Protection class IEC/EN	III, Protective Extra-Low Voltage (PELV)
	Power source UL	Class 2 Supply
	EU Conformity	CE Marking
	Certification IEC/EN	IEC/EN 60730-1
	Certification UL	cULus acc. to UL60730-1A/-2-9, CAN/CSA E60730-1/-2-9
	Degree of protection IEC/EN	IP54
	Degree of protection NEMA/UL	NEMA 1
	Enclosure	UL Enclosure Type 1
	Quality Standard	ISO 9001
	Mode of operation	Туре 1
	Pollution degree	2
	Rated impulse voltage supply	0.8 kV
	Construction	Independently mounted control
	Method of mounting control	Surface mounted

Safety notes



This device has been designed for use in stationary heating, ventilation and air-conditioning systems and must not be used outside the specified field of application. Unauthorised modifications are prohibited. The product must not be used in relation with any equipment that in case of a failure may threaten humans, animals or assets.

Ensure all power is disconnected before installing. Do not connect to live/operating equipment. Only authorised specialists may carry out installation. All applicable legal or institutional

The device contains electrical and electronic components and must not be disposed of as household refuse. All locally valid regulations and requirements must be observed.

#### Remarks

General remarks concerning sensors Due to self-heating with 2 wire passive sensors, the supply wire current affects the measurement accuracy. So the supply current should not be higher than the measuring current values specified in this data sheet.

installation regulations must be complied during installation.

When using lengthy connecting cables (depending on the cross section used), the cable resistance must be taken into account. The lower the impedance of the sensor used, the greater the effect of the line resistance on the measurement, because it generates an offset.

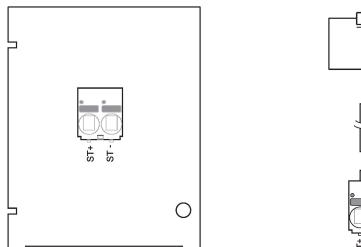
#### Scope of delivery

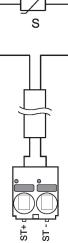
Scope of delivery	Description	Туре
	Fixing strap, for pipes up to Ø 40110 mm [1.64.3"]	A-22P-A47

### Accessories

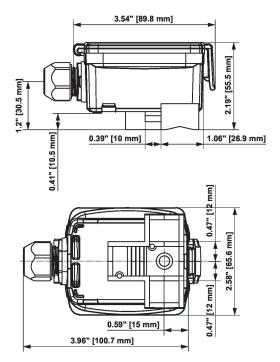
Optional accessories Description		Туре	
	Fixing strap, for pipes up to Ø 40250 mm [1.69.8"]	A-22P-A49	
	Syringe with thermal paste	A-22P-A44	
	Connection adapter, M20x1.5, for cable 1x6 mm, Multipack 10 pcs.	A-22G-A01.1	







## Dimensions



Туре	Weight
01HT-1A	0.15 kg
01HT-1B	0.15 kg
01HT-1C	0.15 kg
01HT-1D	0.15 kg
01HT-1F	0.15 kg
01HT-1L	0.15 kg
01HT-1Q	0.15 kg